



Report Template version 1.2

**Created On:** 10/02/2013 09:36:30

Center: District 7

Filter Parameters Selected: [From Date Time]: 07/01/2013 00:00, [To Date Time]: 10/01/2013 00:00, [Event Status]: Any Valid

**Period:** 07/01/2013 to 09/30/2013

Event(s) Found: 3,454

**Event ID Range:** 331,642 to 349,372

#### **Road Ranger Assists Summary**

| Total Events:                     | 3,454 |
|-----------------------------------|-------|
| Events with Road Ranger Response: | 3,087 |
| Total Arrivals:                   | 3,104 |
| Total Activities:                 | 3,243 |
| Avg Activites per Assisted Event: | 1.05  |
| % of Events Assisted:             | 89.4% |
|                                   |       |

#### **Road Ranger Assisted Events By Notifier**

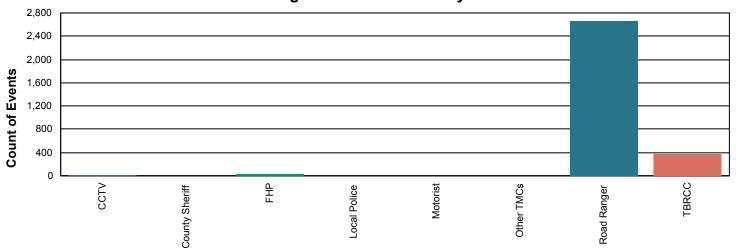
| Notifier Agency | Events | %      |
|-----------------|--------|--------|
| ссти            | 13     | 0.4%   |
| County Sheriff  | 2      | 0.1%   |
| FHP             | 33     | 1.1%   |
| Local Police    | 4      | 0.1%   |
| Motorist        | 1      | 0.0%   |
| Other TMCs      | 8      | 0.3%   |
| Road Ranger     | 2,656  | 86.0%  |
| TBRCC           | 370    | 12.0%  |
| Total           | 3,087  | 100.0% |





Report Template version 1.2

#### **Road Ranger Assisted Events By Notifier**



**Notifier** 





Report Template version 1.2

#### **Road Ranger Assisted Events By Event Type**

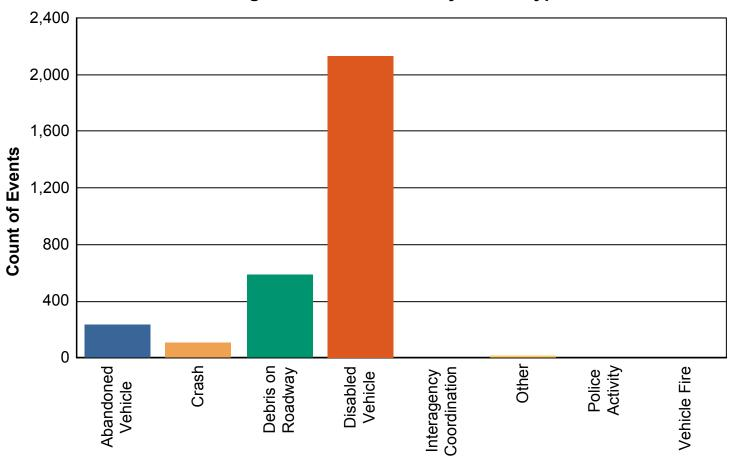
| Event Type               | Events | %      |
|--------------------------|--------|--------|
| Abandoned Vehicle        | 235    | 7.6%   |
| Crash                    | 107    | 3.5%   |
| Debris on Roadway        | 587    | 19.0%  |
| Disabled Vehicle         | 2,135  | 69.2%  |
| Interagency Coordination | 1      | 0.0%   |
| Other                    | 17     | 0.6%   |
| Police Activity          | 1      | 0.0%   |
| Vehicle Fire             | 4      | 0.1%   |
| Total                    | 3,087  | 100.0% |





Report Template version 1.2

### Road Ranger Assisted Events By Event Type



**Event Type** 



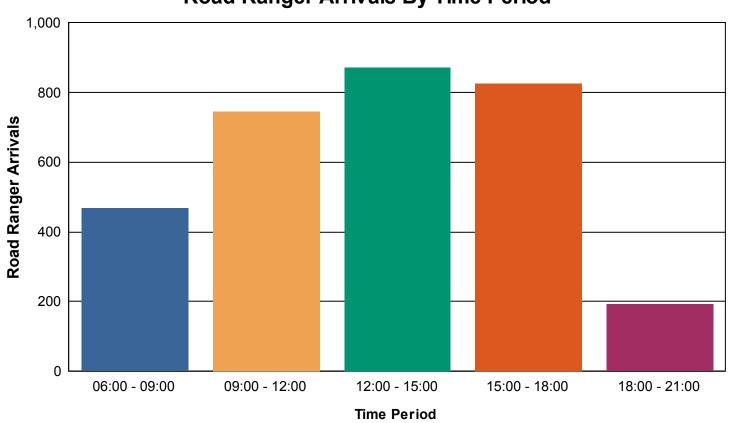


Report Template version 1.2

#### **Road Rangers Arrivals By Time Period**

| Time Period   | Road<br>Rangers<br>Arrivals |        |
|---------------|-----------------------------|--------|
| 06:00 - 09:00 | 468                         | 15.1%  |
| 09:00 - 12:00 | 744                         | 24.0%  |
| 12:00 - 15:00 | 872                         | 28.1%  |
| 15:00 - 18:00 | 826                         | 26.6%  |
| 18:00 - 21:00 | 194                         | 6.3%   |
| Total         | 3,104                       | 100.0% |

### **Road Ranger Arrivals By Time Period**





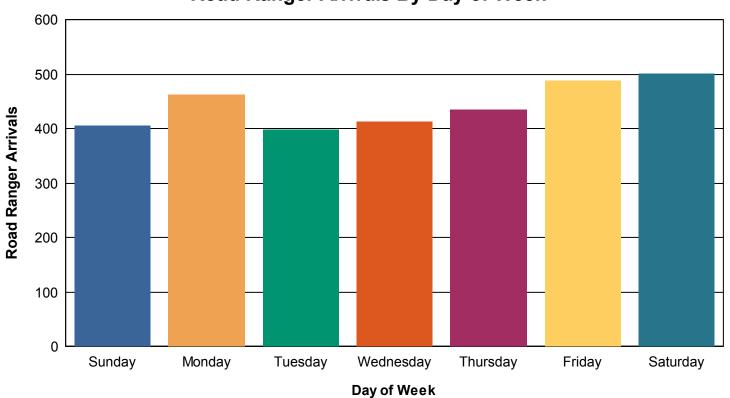


Report Template version 1.2

#### Road Ranger Arrivals By Day of Week

|             | Road Ranger Arrivals |        |             |
|-------------|----------------------|--------|-------------|
| Day of Week | Total                | %      | Per Day Avg |
| Sunday      | 406                  | 13.1%  | 31.2        |
| Monday      | 463                  | 14.9%  | 33.1        |
| Tuesday     | 398                  | 12.8%  | 30.6        |
| Wednesday   | 413                  | 13.3%  | 31.8        |
| Thursday    | 435                  | 14.0%  | 33.5        |
| Friday      | 488                  | 15.7%  | 37.5        |
| Saturday    | 501                  | 16.1%  | 38.5        |
| Total:      | 3,104                | 100.0% | 33.7        |

### **Road Ranger Arrivals By Day of Week**







Report Template version 1.2

#### **Road Ranger Activities**

| Road Ranger Activity | Activities | %      |
|----------------------|------------|--------|
| Abandoned            | 238        | 7.3%   |
| Assist FHP           | 8          | 0.2%   |
| Crash MOT            | 94         | 2.9%   |
| Debris               | 563        | 17.4%  |
| Dispatch Not Found   | 208        | 6.4%   |
| Flat Tire            | 769        | 23.7%  |
| Fuel                 | 270        | 8.3%   |
| Jump                 | 140        | 4.3%   |
| Minor Repair         | 64         | 2.0%   |
| MOT non-specific     | 165        | 5.1%   |
| No Assistance        | 456        | 14.1%  |
| Oil                  | 2          | 0.1%   |
| Other                | 22         | 0.7%   |
| Tow                  | 8          | 0.2%   |
| Transport            | 1          | 0.0%   |
| Water                | 235        | 7.2%   |
| Total                | 3,243      | 100.0% |





Report Template version 1.2

### **Road Ranger Activities**

